

Dr. Pranav Patil, International Journal of Computer Science and Mobile Applications, Vol.3 Issue. 10, October- 2015, pg. 32-37 ISSN: 2321-8363

A Questionnaire on Survey of Problems in Teachers Marital Life using Data Mining

Dr. Pranav Patil

Assistant Professor, Department of Computer Science, M. J. College, Jalgaon, Maharashtra, India

Abstract: Marital life is much necessary for person but still there are some limitations. There are many problems and limitations in the marital life. We conduct an online survey and present many problems to the Teachers marital life through a questionnaire. We use the data mining for get ready the result after done survey. Through the use of automated statistical study or data mining techniques, businesses are determined new trends and patterns of behavior that previously went unseen. It can be used in a predictive manner for a multiplicity of applications. We will give some solutions after survey on problems in marital life using the data mining. We create a questionnaire which highlights the many problems, which are related to his marital life.

Keywords: Data mining, Marital life, Satisfaction, Person, Statistical analysis.

1. INTRODUCTION

A survey on Teachers marital life wants to collect the view of people by a questionnaire. It also shows the various positive and negative effects of marital life. Marriage is like a family of persons with the manager as the head. Person develops a sense of friendship and fellow feeling with life partner. Persons learn the value of discipline in his life. It teaches them a sense of responsibility in matters of taking care of behavior, earning source and health. Persons do all the works with their own hands, thus becoming self-dependent. While it is equally important to find time for using a family and Children, friends circle, health club, behavior of society and getting trained to improve their skills and achieve wholesome development. It has both positive and negative aspects. A person residing in marriage studies with full focus and gets help—from the fellow or new persons. You have to face when you enter the marital life to share your family. I hope you never had shared your life with anyone; this change would be quite difficult to you. Your life partner may hail from a joint family and never tried to keep a private environment in the life. But there are many problems that are faced to the marital life. We conduct an online survey and present many problems to the marital life through a questionnaire. This method of data collection is quite popular, particularly in case of big inquires. It is life form adopted by private individuals, research workers, private and public organization. This study has conducted among 500 nurses by using questionnaire, which includes Teachers in Jalgaon district marital satisfaction scale.

2. Factor Categories

This form considers all the factors moving of married life and most likely of these factors are taken in step with their appropriate priority. It includes major factors and everyone these factors are taken as queries which may be answered in 5 alternative ways (Very satisfied, Satisfied, Neutral, dissatisfied, very dissatisfied) consistent with that satisfaction of married life will be measured.

3. Objectives:-

The main purposes of this study are:

- To find out the problems in marital life.
- Good interaction should be there between Husband/Wife and family
- Provide a effective environment for marital life
- To establish guidelines for its general improvement



Dr. Pranav Patil, International Journal of Computer Science and Mobile Applications, Vol.3 Issue. 10, October- 2015, pg. 32-37 ISSN: 2321-8363

4. Classifiers:-

Give to the factors in the Questionnaire the respondents can be classified in broad three classifiers, these are following.

- a) Husband/Wife
- b) Family
- c) Management
- d) Health

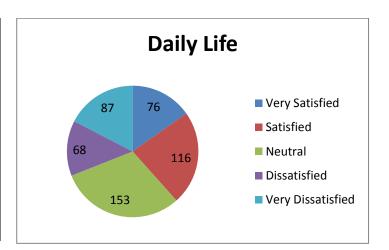
5. RESULTS AND DISCUSSION

Daily Marital Satisfaction:

Teachers are hard-working. Their knowledge and confidence are normal. There is change in behavior and nature day by day. Their freedom in living is good but tries to avoid responsibility. They try to adjust situation but entertainment is self oriented. To take care of each other is temporarily but they cannot spend time with each other as per requirement. The companies of life partner create less happiness.

Table of Daily Marital Satisfaction

Factors	Persons (%)
Very Satisfied	15.2
Satisfied	23.2
Neutral	30.6
Disstisfied	13.6
Very Dissatified	17.4



Correlation between Understandings:

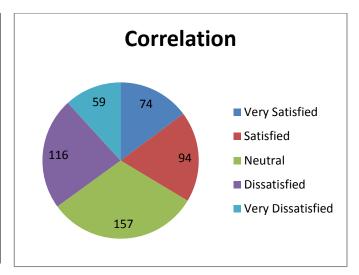
Use of Mobile and social networking site increase clashes with each other many times. Also sometimes disunity on each other. No time to time discussion leads to misunderstanding. Even though good wealth, extra expenses are greater.



Dr. Pranav Patil, International Journal of Computer Science and Mobile Applications, Vol.3 Issue. 10, October- 2015, pg. 32-37 ISSN: 2321-8363

Table of Correlation between Understanding of Partner and Marital Satisfaction

Factors	Persons (%)			
Very Satisfied	14.8			
Satisfied	18.8			
Neutral	31.4			
Disstisfied	23.2			
Very Dissatified	11.8			

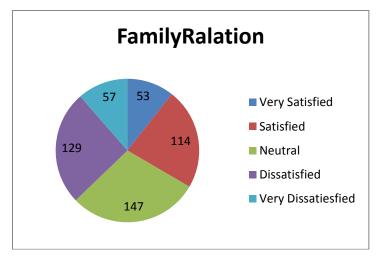


■ Family Relation:

Joint family living is normal and minimum times spend with family. Not interest in guest hospitality with less social isolation. Marital life changes the attitude of behavior in family members. Third person impacts on material life.

Table of Family Relation in Material Life

Factors	Persons (%)
Very Satisfied	10.6
Satisfied	22.8
Neutral	29.4
Disstisfied	25.8
Very Dissatified	11.4



Health and Sexual Satisfaction:

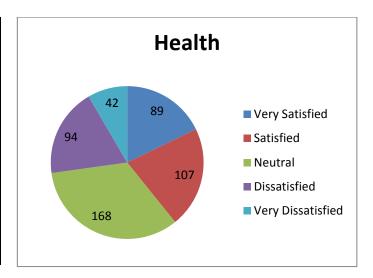
Normal health maintains with regular medicines. Addiction nature increase bad health, sex problems. Abortion nature is normal.



Dr. Pranav Patil, International Journal of Computer Science and Mobile Applications, Vol.3 Issue. 10, October- 2015, pg. 32-37 ISSN: 2321-8363

Table of Health and Sexual Satisfaction in Marital Satisfaction

Factors	Persons (%)
Very Satisfied	17.8
Satisfied	21.4
Neutral	33.6
Disstisfied	18.8
Very Dissatified	8.4



6. Conclusion and Suggestion:

Teachers must spend more time with each other and family. They try to increase social behavior. Faithfulness with life partner leads to decreases in medicines, addiction and good for happy marital life.

References:-

- [1] Mike Chapple "Data Mining: An Introduction" databases.about.com > Computing > Databases > Data Mining
- [2] Kothari CR "Research Methodology Methods and Techniques" New age international Publisher, Second Edition 2004
- [3] http://www.wakefield.gov.uk/NR/rdonlyres "SatisfactionQuestionnaireOutcomeMonitoring.pdf"
- [4] Abdul Azeez E.P IJMSSR, Volume 2, No. 11, November 2013

Annexure:

Statements	Very Satisfied	Satisfied	Neutral	Dissatisfied	Very Dissatisfied
1) Hard-working					
2) Romantic					
3) Friendly					
4) Loving					
5) Happiness					
6) Excitement					
7) Entertainment					



Dr. Pranav Patil, International Journal of Computer Science and Mobile Applications, Vol.3 Issue. 10, October- 2015, pg. 32-37 ISSN: 2321-8363

8) Respectful			
9) Intimacy			
10) Faithful			
11) Freedom			
12) Adjustments			
13) Sense of Sharing			
14) Room sharing			
15) Self Responsibility			
16) Self dependency			
17) Broad minding thinking			
18) To take care of each other			
19) Increase of knowledge			
20) Increase the Confidence			
21) Change behavior			
22) Change nature			
23) Time spend with life partner			
24) Objection to Use of Mobile/Face book / What app			
25) Calm and Peaceful environment			
26) Argue with each other			
27) Clashes with each other			
28) Security of marital life			
29) Punctuality			
30) Restrictions			
31) Forgiving			
32) Increase Friend Circle			
33) Economical Condition			
34) Extra Expenses			
35) Build Property			
36) Joint Family			
37) Time spend with family			
38) Rules and Regulations			



Dr. Pranav Patil, International Journal of Computer Science and Mobile Applications, Vol.3 Issue. 10, October- 2015, pg. 32-37 ISSN: 2321-8363

39) Guest Incoming-Outgoing			
40) Behavior of family			
41) Learns About Different Culture			
42) Group Discussion			
43) Social Isolation			
44) Affairs			
45) Third Person disturb in marital Life			
46) Health			
47) Satisfaction of Sex			
48) Use of Drugs			
49) Addiction			
50) Miscarriage			